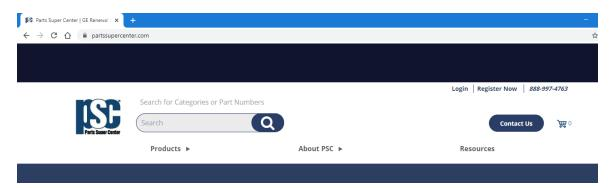
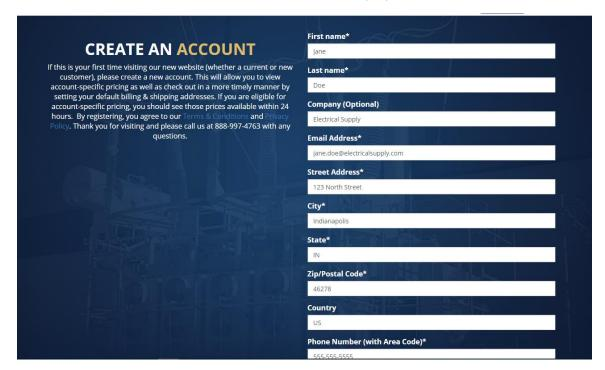
Web Shop Navigation Guide

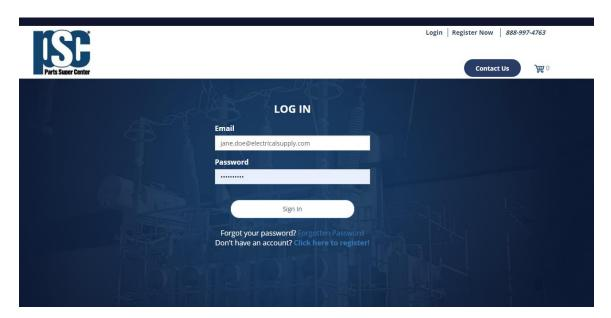
1. Using your preferred internet browser, navigate to <u>partssupercenter.com</u>.



2. Register to see account-specific pricing, place orders, view order history, download invoices and more. Select "Register Now". Complete the required fields and select Submit. Your profile will be updated with your account information within 24 hours. If you're having issues viewing your account information call 800-727-8443, email us at sales@pscparts.com or send us chat.



3. Once you have registered, log into your account.

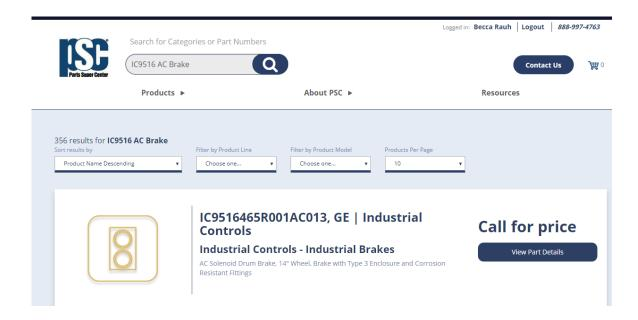


4. Click in the search bar on the home screen to search for product numbers or descriptions.

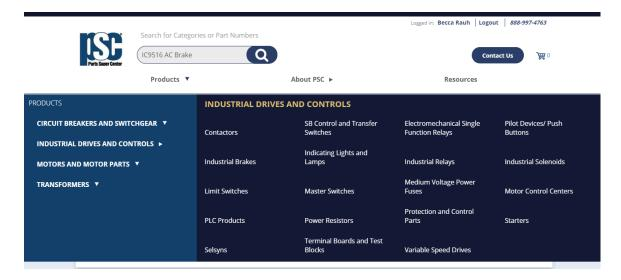




5. Items matching the product number or description will appear and can be sorted or filtered. Readily available items will show real-time price and availability. If you do not see a price listed, please give us a call for updated price and delivery information.



6. Use the products navigation to explore our available product lines.



7. Once you've selected your desired product line, you can use the left navigation to further narrow your search.



8. Keep up with upcoming tradeshows and other resources by visiting our <u>resources page</u>.

